



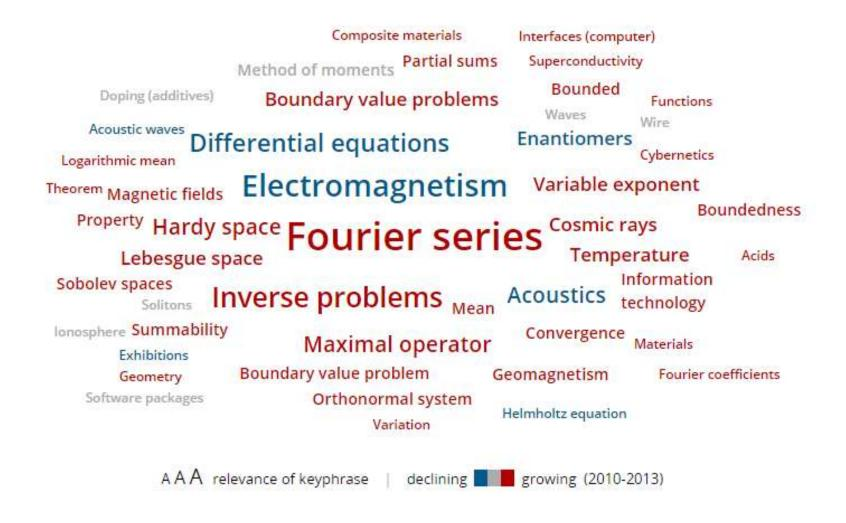
### Elsevier Research Intelligence

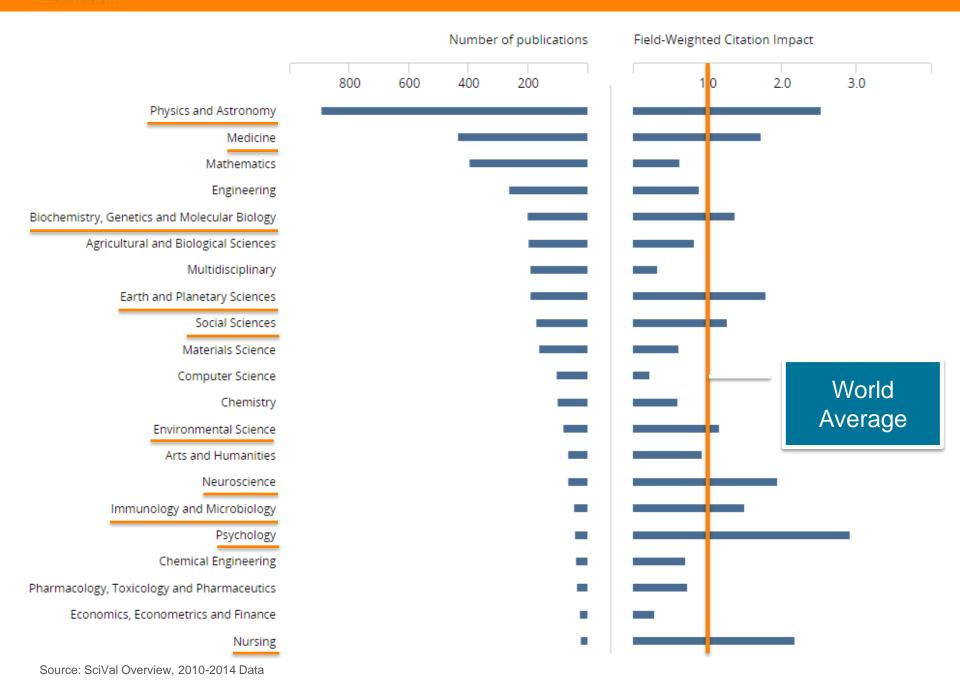
# Research in Georgia

Krzysztof Szymański Customer Consultant

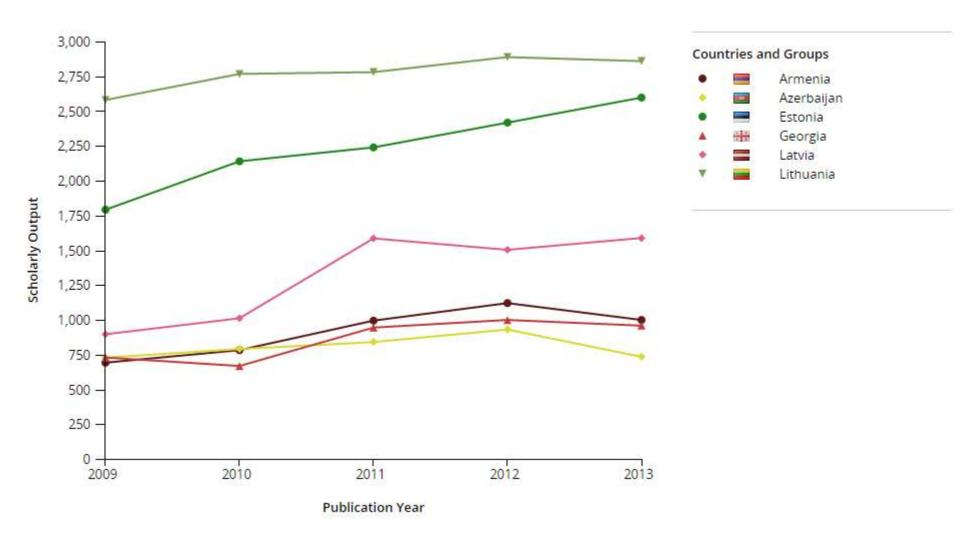
12/04/2015



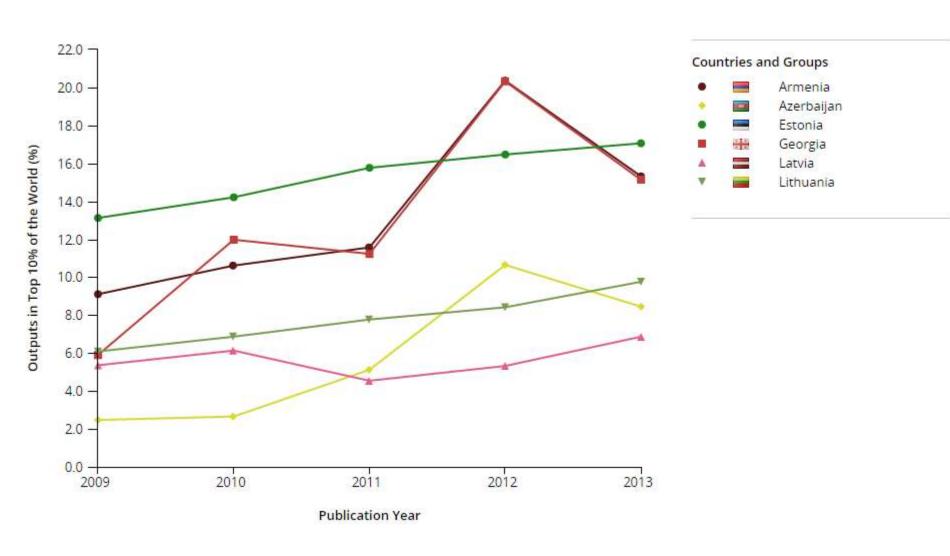




### How did we grow in quantity...

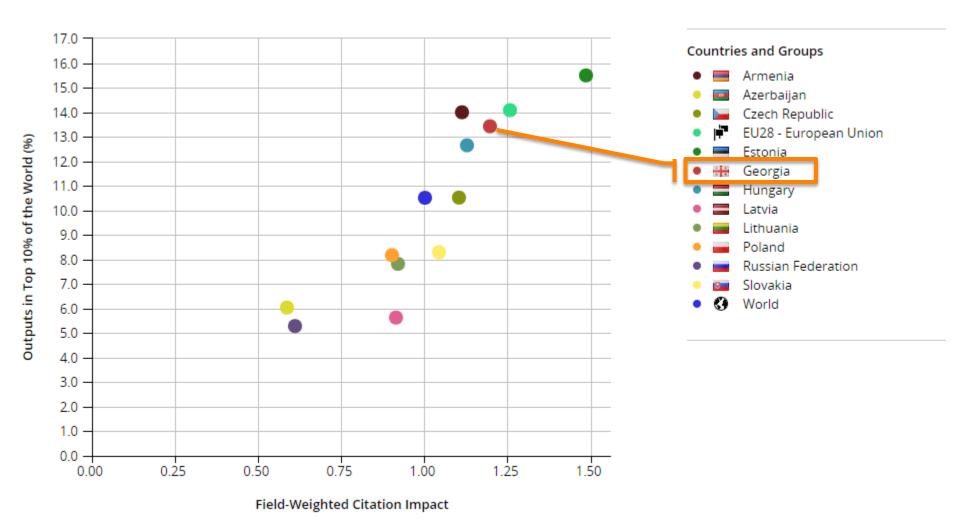


## ... and in quality.



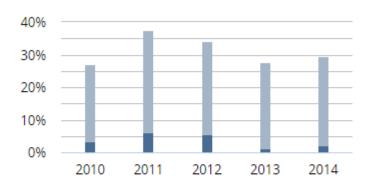
Source: SciVal Benchmarking 2009-2013 Data

## How do we compare to our peers?



Source: SciVal Benchmarking 2009-2013 Data

### How did we get there? – cross-discipline perspective



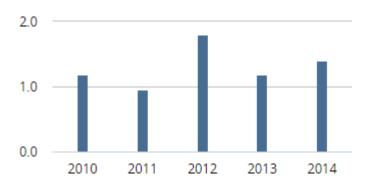
- % of publications in top 10% journals
- % of publications in top 1% journals

**Publications in Top Journal Percentiles** 



- % of publications in top 10% most cited
- % of publications in top 1% most cited

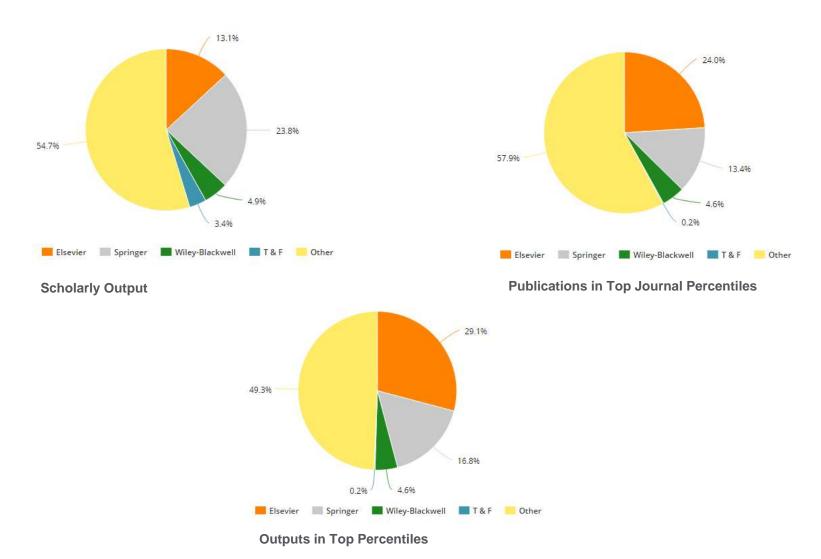
#### **Output in Top Percentiles**



**Field Weighted Citation Impact** 

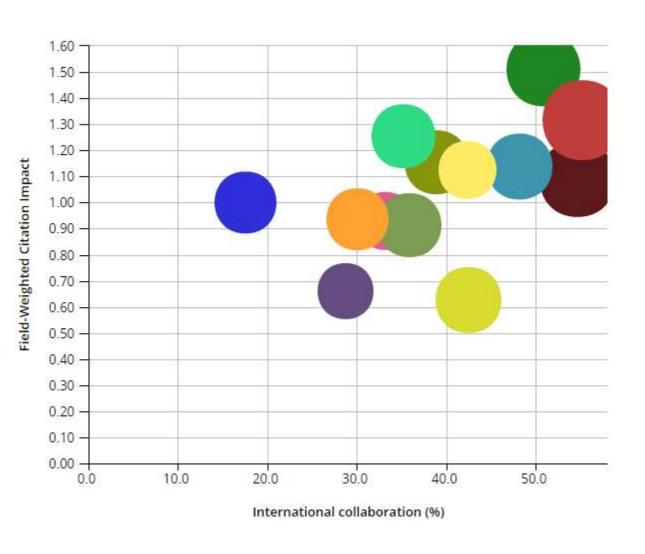
Source: SciVal Overview 2010-2014 Data

### How did we get there? – cross-publisher perspective



Source: SciVal Overview 2010-2014 Data

### **International Collaboration – Country View**





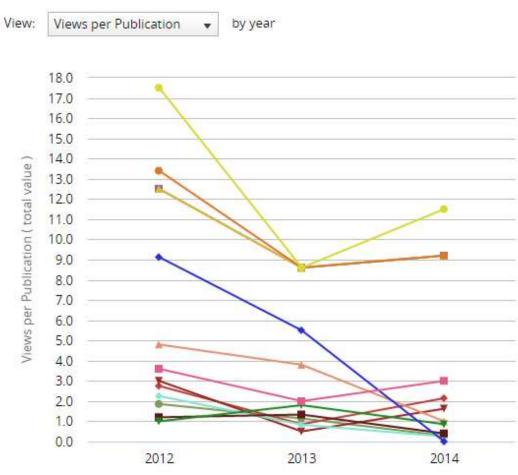
### **Authors Performance – Citation Matters**

	Publications	Most recent publication		<i>h</i> -index
Name			Field-Weight ▼ ▼	
1. Amaglobeli, N.	25	2012	13.87	20
2. Roinishvili, V.	60	2014	8.30	26
3. Samushia, L.	24	2014	8.13	18
4. Lomidze, D.	80	2012	6.87	36
5. Magradze, E.	31	2012	5.91	38
6. Tsiskaridze, V.	13	2012	5.59	38
7. Djaoshvili, N.	23	2010	5.56	20
8. Roinishvili, N.	23	2010	5.56	20
9. Chikovani, L.	222	2014	4.41	38
10. Tsamalaidze, Z.	173	2014	4.34	27
11. Mchedlidze, G.	249	2014	4.19	38
12. Tskhadadze, E.G.	297	2014	3.64	39
13. Khubua, J.	299	2014	3.62	39

Field Weighted Citation Impact – normalized metric to measure citation impact

### **Authors Performance – Readership Matters**









# Thank you





Empowering Knowledge